



SURFACE MOUNT SCHOTTKY BARRIER RECTIFIER

VOLTAGE RANGE 20 to 40 Volts CURRENT 3.0 Amperes

FEATURES

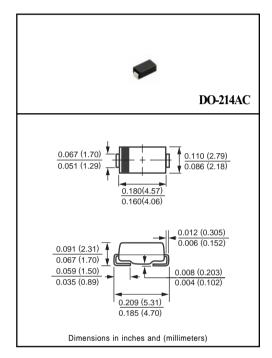
- * Ideal for surface mounted applications
- * Low leakage current
- * Metallurgically bonded construction
- * Mounting position: Any
- * Weight: 0.057 gram

MECHANICAL DATA

* Epoxy: Device has UL flammability classification 94V-O



Ratings at 25 °C ambient temperature unless otherwise specified. Single phase, half wave, 60 Hz, resistive or inductive load. For capacitive load, derate current by 20%.



MAXIMUM RATINGS (At TA = 25°C unless otherwise noted)

RATINGS	SYMBOL	FM5820A	FM5821A	FM5822A	UNITS
Maximum Recurrent Peak Reverse Voltage	Vrrm	20	30	40	Volts
Maximum RMS Voltage	Vrms	14	21	28	Volts
Maximum DC Blocking Voltage	VDC	20	30	40	Volts
Maximum Average Forward Rectified Current at Derating Lead Temperature	ю	3.0			Amps
Peak Forward Surge Current 8.3 ms single half sine-wave superimposed on rated load (JEDEC method)	IFSM		Amps		
Typical Thermal Resistance (Note 1)	RθJA		°C/W		
Typical Junction Capacitance (Note 2)	CJ		pF		
Operating Temperature Range	TJ		° C		
Storage Temperature Range	Tstg		° C		

ELECTRICAL CHARACTERISTICS (At TA = 25°C unless otherwise noted)

CHARACTERISTICS		SYMBOL	FM5820A	FM5821A	FM5822A	UNITS
Maximum Instantaneous Forward Voltage at 3.0A DC		VF	.475	.500	.525	Volts
Maximum Average Reverse Current	@TA = 25°C	IR	2.0			mAmps
at Rated DC Blocking Voltage	@TA = 100°C	IR		mAmps		

NOTES: 1. Thermal Resistance (Junction to Ambient).

2. Measured at 1 MHz and applied reverse voltage of 4.0 volts.

3. Also available in DO-214AC (SMA) & DO-214AA (SMB) package.

RATING AND CHARACTERISTIC CURVES (FM5820A THRU FM5822A)

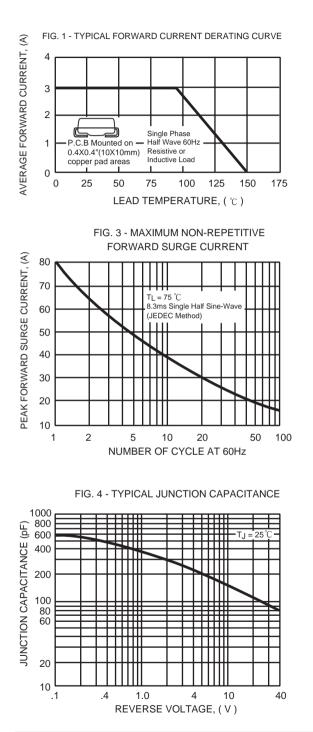


FIG. 2 - TYPICAL REVERSE CHARACTERISTICS

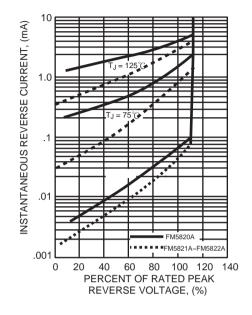
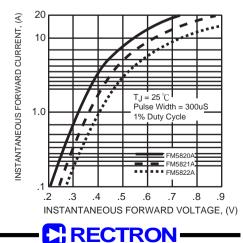
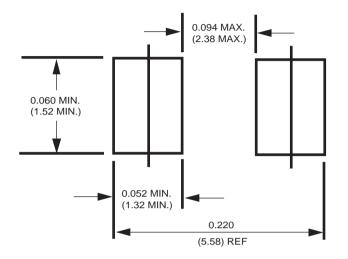


FIG. 5 - TYPICAL INSTANTANEOUS FORWARD CHARACTERISTICS





Dimensions in inches and (millimeters)

